

Interactive BIOS simulator

HP ENVY 14-eb0000 Laptop PC

Welcome to the interactive BIOS simulator for the
HP ENVY 14-eb0000 Laptop PC

Here's how to use it...

[BIOS Utility Menus](#): (Click the link to navigate to the individual menus)

On this page you will find thumbnail images of each of the product's BIOS utility menus. To view a specific menu in greater detail, simply click that thumbnail. Just as in the live BIOS, on each menu, you can select the tab of each of the other utility menus to navigate directly to that menu.

Menu options:

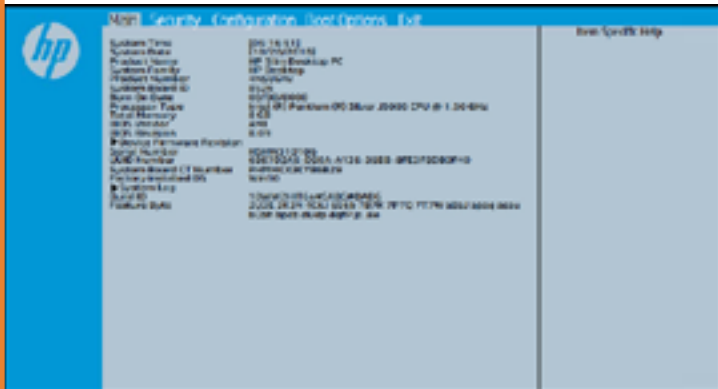
While the menu options cannot be toggled, many of them offer item specific information about that option. To view this information, use the cursor to rollover the option and the information will present in a pane on the right of the BIOS screen.

That's it!

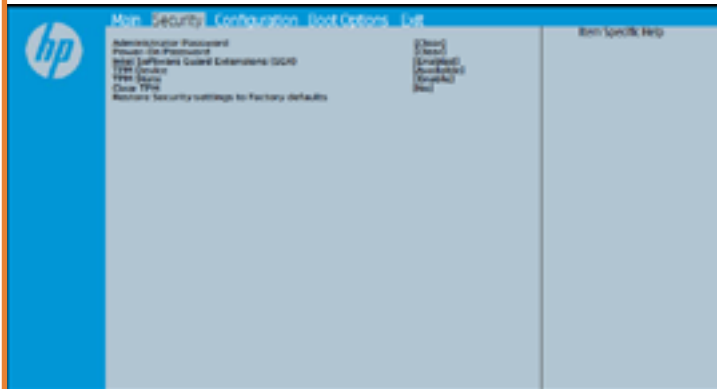
On every page there is a link that brings you back to either this Welcome page or the BIOS Utility Menus page enabling you to navigate to whatever BIOS option you wish to review.

BIOS Utility Menus

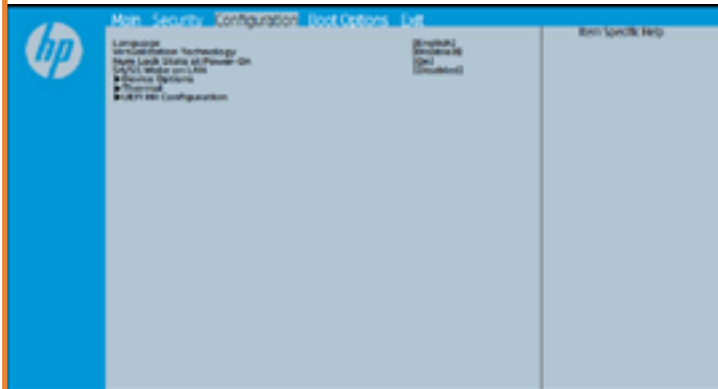
Back to Welcome Page



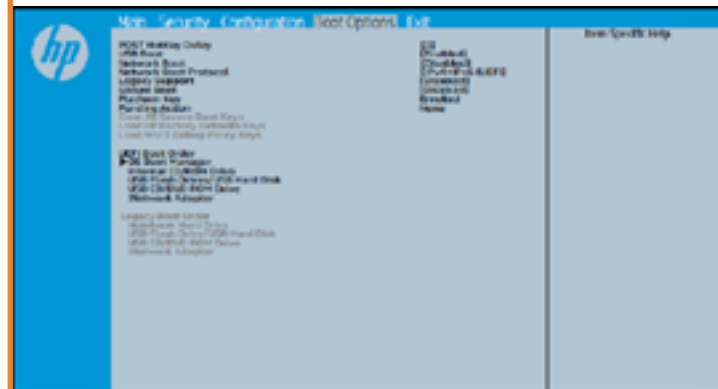
Main



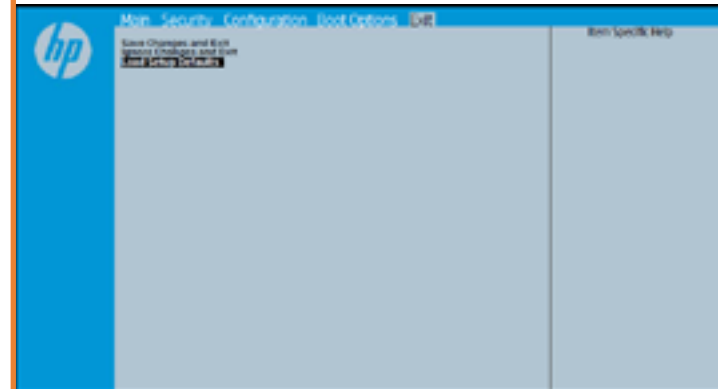
Security



System Configuration




Boot Options



Exit

Main Menu

Back to BIOS Utility Menus



MainSecurityConfigurationBoot OptionsExit

System Time[00:09:34]

System Date[12/21/2020]

Product NameHP ENVY Laptop 14-eb0xxx

System FamilyHP ENVY

Product NumberG3GSKU7#ABA

System Board ID875A

Born On Date02/11/2019

Processor Type11th Gen Intel (R) Core (TM) i5-1135G7 @ 2.40GHz

Total Memory16 GB

BIOS VendorInsyde

BIOS RevisionB.07

▶Device Firmware Revision

Serial Number5CD0375BYT

UUID Number58A01C9E-F9EB-11E8-934B-FC77745D4C14

System Board CT NumberPXXXXA51VD4BJS

Factory installed OSWin10

Primary Battery SN00367 11/29/2019

▶System Log

Build ID3K3Q 6b7B 7K7N 7WaB apaq asaw bBbh cbdU dXdp dqfP


Feature BytehZ.Ft

Item Specific Help

Back to Welcome Page

Security Menu

Back to BIOS Utility Menus



Main

Security

Configuration

Boot Options

Exit

Administrator Password

Power-On Password

TPM Device

TPM State

Clear TMP

Restore Security settings to Factory defaults

Fingerprint Reset on Boot

[Clear]

[Available]

[Enabled]

[No]


[No]

Item Specific Help

Back to Welcome Page

System Configuration Menu

Back to BIOS Utility Menus



MainSecurityConfigurationBoot OptionsExit

Language[English]

Virtualization Technology[Enabled]

Hyper-Threading[Enabled]

Technology[Enabled]

Fan Always On[Disabled]

Action Key Mode[Enabled]

USB Charging[Enabled]

Battery Remaining Time[Enabled]

Adaptive Battery Optimizer[Enabled]

Keyboard Backlight Timeout[30 sec]

► UEFI HII Configuration


High resolution mode on USB-C DP alt mode dock[Disabled]

Item Specific Help

Back to Welcome Page

Boot Options Menu

Back to BIOS Utility Menus



MainSecurityConfigurationBoot OptionsExit

POST HotKey Delay (sec)
USB Boot
Network Boot
Network Boot Protocol

Secure Boot
Platform Key
Pending Action
Clear All Secure Boot Keys
Load HP Factory Defaults Keys
Load MSFT Debug Policy Keys

UEFI Boot Order
▶ OS Boot Manager
USB Flash Drives/USB Hard Disk
USB CD/DVD ROM Drive
!Network Adapter

[0]
[Enabled]
[Disabled]
[IPv4+IPv6 (UEFI)]


[Enabled]
[Enrolled-MSFT]
None

Item Specific Help

Back to Welcome Page

Exit Menu

Back to BIOS Utility Menus



Main

Security

Configuration

Boot Options

Exit

Save Changes and Exit

Ignore Changes and Exit


Load Setup Defaults

Item Specific Help

Back to Welcome Page

Device Firmware Revision

[Back to BIOS Utility Menus](#)



Main

Device Firmware Revision


Embedded Controller	45.13
Intel ME (Management Engine)	15.0.1.1345
GOP (Graphic Output Protocol)	17.0.1044
Video BIOS	90.17.46.40.09
USB Type-C Controller(s)	F5.09.05.03.30
Thunderbolt Controller(s)	14.0.0.3105
Thunderbolt Retimer	2.13

Item Specific Help

[Back to Welcome Page](#)

System Log

[Back to BIOS Utility Menus](#)



Main

System Log


Result	Time:
- No Data -	
- No Data -	
- No Data -	
- No Data -	
- No Data -	
- No Data -	
- No Data -	
- No Data -	
- No Data -	
- No Data -	
- No Data -	
- No Data -	

Item Specific Help

[Back to Welcome Page](#)

UEFI HII Configuration

[Back to BIOS Utility Menus](#)



Configuration

UEFI HII Configuration

▶Intel(R) Rapid Storage Technology

Item Specific Help

[Back to Welcome Page](#)